promises of the ultimate conference, meeting or event.
One of a kind.

OTELS Crewe Hall

Crewe, Cheshire
One of 21 outstanding QHotels.



















years impressing the great and the good.

The historic and majestic Crewe Hall is a hotel that's quite literally, fit for a king. In its former life as the ancestral home of the Crewe family, this Grade I listed Jacobean mansion has welcomed King George V, Queen Mary and Queen Elizabeth II through its gates. Not to mention a plethora of pop stars, politicians and business tycoons. Since then, we've invested the princely sum of £13.5 million building a huge, state-of-the-art Events Centre within its grounds. And there are still 8 acres of beautiful parkland and gardens left to explore. With its unique blend of period splendour, ultra-modern comforts and conveniences, Crewe Hall is truly one of a kind.





17,000

delegates treated like royalty last year.

With a location that's as accessible as it is beautiful (just off the M6), meeting rooms that are as functional as they are inspirational, and a service that's as professional as it is personal, Crewe Hall is the perfect place to mix business and pleasure. There are 17 conference rooms in all, ranging from the distinctly historic to the unmistakably modern. From the Long Gallery – used in Jacobean times for games, dancing and exercising, to our high-tech, purpose-built suites in our new Events Centre. What's more, each room can be tailored to suit your particular needs. Whether it's a corporate banquet, product launch, annual conference, or whatever else you care to dream up, our dedicated Event Planners have the experience and expertise to make it happen.











- I7 fully-equipped and flexible conference rooms.
- Space for 364 delegates in our Continental Suite.
- II7 beautifully-appointed and spacious bedrooms.
- Talented chefs and bespoke, mouth-watering menus.
- Free WiFi access for 24 hour delegates
- Brand new £3.5 million leisure club and health spa.
- 500 complimentary car parking spaces.
- 3.5 glorious acres for team building exercises.
- Conveniently close to Crewe train station
- Easily reached from Manchester and Liverpool airports.
- Ideally located just 2.5 miles from the N
- Exclusive use available here,
 please call for further information

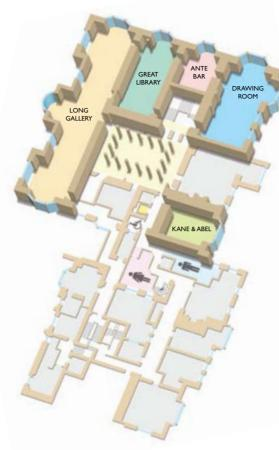












KEY

BACK OF HOUSE

■ PUBLIC ACCESS

LIFTS

WINDOWS

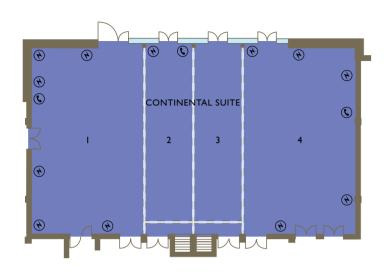
■ STAIRS

TOILETS

Old Hall Second Floor

Room	Size m²	Length m	Width m	Height m	Cabaret	Theatre	Boardroom	U-Shape	Classroom	Banquet	Dinner Dance
Continental Suite	334	24	14	3.7	224	364	96	78	172	280	220
Continental I	111	8.2	14	3.7	64	121	32	26	58	n/a	n/a
Continental I & 2	165	12	14	3.7	104	180	48	38	85	150	100
Continental 3 & 4	161	12	14	3.7	104	180	48	38	85	150	100
Continental 4	107	8.2	14	3.7	64	121	32	26	58	n/a	n/a
Arnage Suite	170	17.3	9.7	3.05	90	180	48	40	60	n/a	n/a
Arnage I	55	5.6	9.7	3.05	32	60	16	12	20	n/a	n/a
Arnage I & 2	90	9.3	9.7	3.05	48	100	25	20	30	n/a	n/a
Arnage 3 & 4	80	8.1	9.7	3.05	40	90	20	18	28	n/a	n/a
Arange 4	45	4.3	9.7	3.05	24	50	12	10	20	n/a	n/a
Azure	50	5.5	9.7	3.05	24	50	12	10	20	n/a	n/a
Bentley	37	7.4	4.9	3.05	15	40	10	8	18	n/a	n/a

Room	Size m ²	Length m	Width m	Height m	Cabaret	Theatre	Boardroom	U-Shape	Classroom	Banquet	Dinner Dance
Long Gallery	249	30	8.3	4.71	100	260	100	80	110	180	150
Drawing Room	120	13.4	8.9	4.71	40	110	45	50	50	80	60
The Great Library	66.81	13.1	5.1	4.61	30	85	35	26	35	50	n/a
Carved Parlour	52.53	10.2	5.15	4.34	24	50	25	25	20	40	n/a
Oak Parlour	44.82	8.3	5.4	3.26	20	30	20	10	12	20	n/a
Kane & Abel	46.20	8.4	5.5	4.38	24	40	15	15	20	20	n/a
Hatton	40.95	6.5	6.3	2.8	15	26	16	15	12	n/a	n/a
Nantwich	34.56	6.4	5.4	2.45	20	25	16	15	12	20	n/a
James	35.64	6.6	5.4	3.26	n/a	n/a	8	n/a	n/a	n/a	n/a
Gooseberry	34.17	6.7	5.1	2.54	n/a	24	10	12	12	n/a	n/a
Pineapple	19.98	5.4	3.7	2.4	n/a	12	6	n/a	n/a	n/a	n/a
Apple	21.54	4.93	4.37	2.8	n/a	12	6	n/a	n/a	n/a	n/a
Orange	19.67	4.25	4.63	2.48	n/a	12	6	n/a	n/a	n/a	n/a

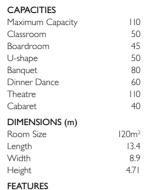


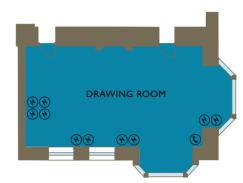
ARNARGE SUITE

CONTINENTAL SUITE (Ground Floor)

CONTINENTAL SUITE		CONTINENTAL SUITE I		CONTINENTAL SUI	CONTINENTAL SUITE 1&2		CONTINENTAL SUITE 3&4		CONTINENTAL SUITE 4	
CAPACITIES		CAPACITIES		CAPACITIES		CAPACITIES		CAPACITIES		
1aximum Capacity	364	Maximum Capacity	121	Maximum Capacity	180	Maximum Capacity	180	Maximum Capacity	121	
Classroom	172	Classroom	58	Classroom	85	Classroom	85	Classroom	58	
loardroom	96	Boardroom	32	Boardroom	48	Boardroom	48	Boardroom	32	
J-shape	78	U-shape	26	U-shape	38	U-shape	38	U-shape	26	
anquet	280	Banquet	n/a	Banquet	150	Banquet	150	Banquet	n/a	
Dinner Dance	220	Dinner Dance	n/a	Dinner Dance	100	Dinner Dance	100	Dinner Dance	n/a	
heatre	364	Theatre	121	Theatre	180	Theatre	180	Theatre	121	
Cabaret	224	Cabaret	64	Cabaret	104	Cabaret	104	Cabaret	64	
DIMENSIONS (m)		DIMENSIONS (m)		DIMENSIONS (m)		DIMENSIONS (m)		DIMENSIONS (m)		
loom Size	334m ²	Room Size	IIIm ²	Room Size	165m ²	Room Size	165m ²	Room Size	IIIm ²	
ength	24	Length	8.2	Length	12	Length	12	Length	8.2	
Vidth	14	Width	14	Width	14	Width	14	Width	14	
Height	3.7	Height	3.7	Height	3.7	Height	3.7	Height	3.7	
EATURES		FEATURES		FEATURES		FEATURES		FEATURES		
Ground Floor		Ground Floor		Ground Floor		Ground Floor		Ground Floor		
Air Conditioning		Air Conditioning		Air Conditioning		Air Conditioning		Air Conditioning		
Natural Daylight		Natural Daylight		Natural Daylight		Natural Daylight		Natural Daylight		







GREAT LIBRARY


(Second Floor)

CAPACITIES	
Maximum Capacity	8
Classroom	3.
Boardroom	3.
U-shape	2
Banquet	5
Dinner Dance	n/
Theatre	8
Cabaret	3
DIMENICIONIC ()	

DIMENSIONS (m)

)	
loom Size	66.81 n
ength	13
Vidth	5
Height	4.6

FEATURES Second Floor Natural Daylight



ARNARGE SUITE (First Floor)

ARNARGE SUITE		ARNARGE SUITE I		ARNARGE SUITE 1&	.2	ARNARGE SUITE 3&	.4	ARNARGE SUITE 4			
ARNARGE SOITE		ARNARGE SOITE I		ARNARGE SOITE TA	ANNANGE SOITE 182		ARNARGE SOITE 384		ARNARGE SOITE 4		
CAPACITIES		CAPACITIES		CAPACITIES		CAPACITIES		CAPACITIES			
Maximum Capacity	180	Maximum Capacity	60	Maximum Capacity	100	Maximum Capacity	90	Maximum Capacity	50		
Classroom	60	Classroom	20	Classroom	30	Classroom	28	Classroom	20		
Boardroom	48	Boardroom	16	Boardroom	25	Boardroom	20	Boardroom	12		
U-shape	40	U-shape	12	U-shape	20	U-shape	18	U-shape	10		
Banquet	n/a	Banquet	n/a	Banquet	n/a	Banquet	n/a	Banquet	n/a		
Dinner Dance	n/a	Dinner Dance	n/a	Dinner Dance	n/a	Dinner Dance	n/a	Dinner Dance	n/a		
Theatre	180	Theatre	60	Theatre	100	Theatre	90	Theatre	50		
Cabaret	90	Cabaret	32	Cabaret	48	Cabaret	40	Cabaret	24		
DIMENSIONS (m)		DIMENSIONS (m)		DIMENSIONS (m)		DIMENSIONS (m)		DIMENSIONS (m)			
Room Size	170m ²	Room Size	55m ²	Room Size	90m ²	Room Size	80m ²	Room Size	45m ²		
Length	17.3	Length	5.6	Length	9.3	Length	8.1	Length	4.3		
Width	9.7	Width	9.7	Width	9.7	Width	9.7	Width	9.7		
Height	3.05	Height	3.05	Height	3.05	Height	3.05	Height	3.05		
FEATURES		FEATURES		FEATURES		FEATURES		FEATURES			
First Floor		First Floor		First Floor		First Floor		First Floor			
Air Conditioning		Air Conditioning		Air Conditioning		Air Conditioning		Air Conditioning			
Natural Daylight		Natural Daylight		Natural Daylight		Natural Daylight		Natural Daylight			

LONG GALLERY

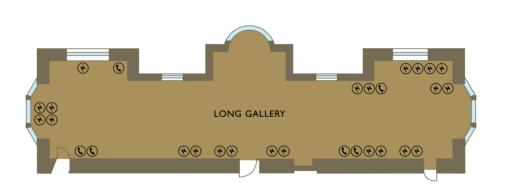
Second Floor

Natural Daylight

(Second Floor) CAPACITIES Maximum Capacity Classroom 110 100 Boardroom U-shape Banquet 180 150 Dinner Dance Theatre 260 Cabaret 100 DIMENSIONS (m) Room Size 249m²

Length 8.3 Width 4.71

Height **FEATURES** Second Floor Natural Daylight



KANE & ABEL

(Second Floor)

(3600110 1 1001)	
CAPACITIES	
Maximum Capacity	40
Classroom	20
Boardroom	15
U-shape	15
Banquet	20
Dinner Dance	n/a
Theatre	40
Cabaret	24
DIMENSIONS (m)	

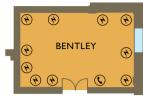
46.20m² Room Size 8.4 Length 5.5 Width Height 4.38

FEATURES Second Floor Natural Daylight KANE & ABEL

KEY

© TELEPHONE POINT

POWER SUPPLY



BENTLEY

(First Floor) CAPACITIES

Maximum Capacity Classroom Boardroom U-shape n/a Banquet Dinner Dance n/a Theatre Cabaret 15

DIMENSIONS (m) $37m^2$ Room Size 7.4 Length 4.9 3.05



AZURE

(First Floor)

CAPACITIES

Classroom

Boardroom

Dinner Dance

DIMENSIONS (m)

U-shape

Banquet

Theatre

Cabaret

Room Size

FEATURES

First Floor

Air Conditioning

Natural Daylight

Length

Width

Height

Maximum Capacity

20

12

10

n/a

n/a

50

24

45m²

4.3

9.7

3.05







DIMENSIONS (m)

Room Size

Length

Width

Height

FEATURES

Ground Floor

Natural Daylight

(Ground Floor)

Maximum Capacity

CAPACITIES

Classroom

Boardroom

Dinner Dance

DIMENSIONS (m)

Ground Floor - Mezzanine

U-shape

Banquet

Theatre

Cabaret

Room Size

Length

Width

Height

FEATURES

Natural Daylight

n/a 30 20

44.82m²

8.3

5.4

3.26

25

25

n/a

50

24

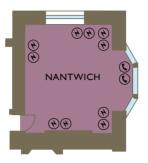
10.2

5.15

4.34

52.53m²

40



Theatre

NANTWICH (Ground Floor) CAPACITIES Classroom Boardroom U-shape Banquet

Maximum Capacity 20 Dinner Dance n/a 25 Cabaret 20 DIMENSIONS (m) 34.56m²

Room Size 6.4 Length 5.4 Width 2.45 Height FEATURES

Ground Floor Natural Daylight



ORANGE (Ground Floor) CAPACITIES Maximum Capacity Classroom Boardroom U-shape Banquet Dinner Dance

n/a n/a n/a n/a 12 Theatre Cabaret n/a DIMENSIONS (m) 19.67m² Room Size 4.25 Length Width 4.63 Height 2.48 **FEATURES**

Ground Floor

Natural Daylight



3.26

n/a

n/a

n/a

n/a

n/a

21.54m²

4.93

4.37

2.8

IAMES

Classroom

Boardroom

U-shape

Banquet

Theatre

Cabaret

Room Size

FEATURES

First Floor

APPLE

(First Floor)

CAPACITIES

Classroom

Boardroom

U-shape

Banquet

Theatre

Cabaret

Room Size

Length

Width

Height

FEATURES

Natural Daylight

First Floor

Dinner Dance

DIMENSIONS (m)

Maximum Capacity

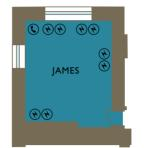
Natural Daylight

Length

Width


Height

(First Floor)



APPLE





40.95m²

6.5

6.3

2.8

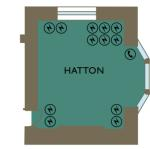
5.4

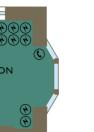
3.7

2.4

Length Width Height **FEATURES** First Floor Natural Daylight

Room Size





GOOSEBERRY (First Floor) CAPACITIES Maximum Capacity Classroom 10 Boardroom U-shape Banquet n/a Dinner Dance n/a 24 Theatre

n/a

GOOSEBERRY

34.17m² Room Size 6.7 Length 5.1 Width 2.54 Height

FEATURES First Floor Natural Daylight

Cabaret

DIMENSIONS (m)




PINEAPPLE

(First Floor)

CAPACITIES Maximum Capacity Classroom n/a Boardroom U-shape n/a Banquet n/a Dinner Dance n/a 12 Theatre Cabaret n/a DIMENSIONS (m) 19.98m²

Room Size Length Width Height

FEATURES First Floor Natural Daylight



KEY POWER SUPPLY

© TELEPHONE POINT

Crewe Hall Cheshire





3.5

million reasons to fee on top of the world.

Don't be fooled by Crewe Hall's historical ambience. All the luxuries of the modern world are here too. Following a £3.5 million investment, you'll find the lates spa baths, saunas, steam rooms, heated loungers, and a whole team of holistic therapists. Just what you need af a hard day's conferencing. And if you can't decide which treatment to have, feel free to try them all. Purely in the name of research of course. For those who prefer a moderity approach to health, our Leisure Club has all the latest Technogym fitness machines, as well as a team of on-site fitness instructors to help you work out your workout. Then, if you need a lie down, where better than in one of our 117 luxurious and spacious bedroom With their stylish and sophisticated décor and blissfully comfortable furnishings you'll feel refreshed and relaxed in no time.







364

delegates saying 'mmmmm'.

As you might expect from such a spectacular hotel, the dining at Crewe Hall is awe-inspiring. And that's before you've even tasted a morsel. In the Ranulph restaurant, named after the man who built the Hall in 1615, you can feast your eyes on some truly extraordinary décor and furnishings. Such as the hand-painted wallpaper bearing the famous Crewe Hall crest. Then of course, there's the food. Our highly-experienced chefs have cooked up some truly inspiring menus for the restaurant and Brasserie with their unique culinary flair. The same talented team, you'll be pleased to know, prepare the food for our conferences and events too. Applying the same meticulous standards to every dish they serve. Sir Ranulph would be proud.











Crewe Hall Cheshire www.QHotels.co.uk



101

ways to take your mind off work.

When the business of the day is finally over, you won't be left twiddling with your tie. Because as well as 8 acres of glorious parkland and gardens to explore, an award-winning restaurant and brasserie, a luxurious health spa and a state-of-the-art leisure club, there is a whole world of distractions waiting for you outside our gates. Charming Cheshire villages, historic market towns, majestic castles, theatres, theme parks, steam railways, shopping centres, museums, even a motor racing circuit and an observatory. Of course, if you'd rather stay focused on your work and reflect on the day's events, you can always retreat to the peace and tranquillity of your beautifully-appointed bedroom





Directions

From Junction 16 of M6 Leave the M6 at Junction 16 and take the A500 towards Crewe. At the first roundabout take the last exit (A5020) sign posted Crewe. At the next roundabout take the first exit. The entrance to Crewe Hall will be found a few hundred yards along on the right hand side.

BY RAIL

Crewe Station – I mile.

BYAIR

Manchester – 29 miles.

For reservations and general enquiries please call 01270 253333
Email: crewehallevents@QHotels.co.uk or visit www.QHotels.co.uk



The gorgeousness doesn't end here. There are 20 other QHotels to visit across the country.

The Westerwood Hotel & Golf Resort Nr Glasgow	Aldwark Manor Golf & Spa Hotel York	The Queens Leeds	Tankersley Manor Tankersley, Nr Sheffield
The Midland Manchester	The Park Royal Stretton, Cheshire	Forest Pines Hotel & Golf Resort North Lincolnshire	The Nottingham Belfry Nottingham
Telford Hotel & Golf Resort Shropshire	Stratford Manor Stratford-upon-Avon	The Stratford Stratford-upon-Avon	Chesford Grange Kenilworth, Warwickshire
Hellidon Lakes Golf & Spa Hotel Hellidon, Northamptonshire	The Cambridge Belfry Cambourne, Cambridge	The Cheltenham Chase Hotel Gloucestershire	The Oxford Belfry Thame, Oxford
The Hampshire Court Hotel Basingstoke, Hampshire	Norton Park Winchester, Hampshire	Bridgewood Manor Chatham, Kent	Ashford International Hotel Ashford, Kent









Crewe Hall Weston Road Crewe Cheshire CWI 6UZ

Tel: 01270 253333 Fax: 01270 253322

Email: crewehallevents@QHotels.co.uk www.QHotels.co.uk

Galileo – QH24840 Amadeus – QHXVCCWE Sabre – QH49965 Worldspan – QH41056





